

TRASH FLOW® HEAVY DUTY 2" TRASH PUMPS TFCC-2™

FEATURES

TRANSFER UP TO 210 GPM

MAX. HEAD 110 FT. (33M)

HEAVY DUTY BEARINGS AND CASTINGS

EASILY REMOVABLE ROTATING ASSEMBLY

OPTIONAL AIR RELEASE VALVE AVAILABLE

OPTIONAL CASING HEATER AVAILABLE

HIGH TEMPERATURE SHUTDOWN KIT AVAILABLE

DOUBLE FLOATING MECHANICAL SEAL


optional*

WASTECORP.COM



THE TFCC-2. THE TOUGH AND COMPACT SELF PRIMING CENTRIFUGAL PUMP.

The Trash Flow TFCC-2 is the new standard in 2" self priming centrifugal pumps. You get high quality seals, bearings and impellers with a delivery time up to 50% quicker than comparable makes. The TFCC-2 can pump up to 210 GPM with up to 110 ft. of head. Plus, you have a host of options to configure your 2" self primer exactly the way you need it.








FEATURES



REMOVABLE ROTATING ASSEMBLY

Experience less downtime and maintenance hassles with the Trash Flow's removable rotating assembly. The pump volute and piping are not disturbed during maintenance.



DOUBLE FLOATING MECHANICAL SEAL

Wastecorp's mechanical seals are designed for the harsh pumping conditions in today's municipal and industrial solids handling jobs.



SOLIDS HANDLING IMPELLERS

Trash Flow pumps feature our standard premium two-vane solids handling impellers with solids handling capabilities up to 3" (75mm).



OPTIONAL SUCTION AND DISCHARGE GAUGES

Monitor operating pressure easily with Wastecorp's optional suction and discharge gauges.

OPTIONAL CONFIGURATIONS



SEWAGE LIFT STATIONS

Let our pump designers engineer the ultimate lift station for your facility. We offer complete packaged solutions including control panels, valves and more.



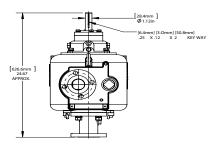
TRAILER OR SKID MOUNT ENGINE

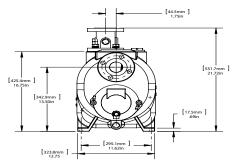
With our trailer or skid mounted diesel engine trash pumps, you'll get a DOT approved solutions for mobile wastewater transfer

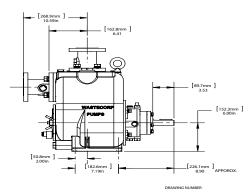
Model	Trash Flow® TFCC-2
Connection Size	2" x 2" [50 mm x 50 mm] ANSI/DIN
Max. GPM	210 GPM
Max. Suction Lift	24 ft (7.3m)
Max. Discharge Head	110 ft (33m)
Max. Liquid Temp.	160°F (71°C)
Pump Casing	Grey Iron, ASTM A48; Class 30
Operating Pressure	Maximum 79 psi (545 kPa)
Impeller	Max. 6.38" OD, Ductile Iron ASTM A536, Grade 60-40-18 (Impeller Trimming: If required) Semi-Open Type, Two-Vane Impeller, (two plane, computer dynamically balanced)
Max. Solids Handling	1.5" (38 mm)
Impeller Shaft	ANSI 4140 steel
Replaceable Wear Plate	SAE 1020 steel
Removable Cover Plate	Grey Iron, ASTM A48; Class 30
Flapper Valve	Neoprene with internal steel weight
Bearing Housing	Grey Iron, ASTM A48; Class 30 (includes oil sight glass and breather valve)
Seal Plate	Grey Iron, ASTM A48; Class 30
Shaft Sleeve	316 Stainless Steel
Radial/Thrust Bearing	NSK Open single/Open double
Bearing/Seal Cavity Lubrication	SAE No. 30 Non-Detergent Oil
Gaskets	Buna-N, Compressed Synthetic Fibers, PTFE, Vegetable Fiber, Cork and Rubber
Hardware	Standard Plated Steel, Brass Pressure Relief Valve, Bearing and Seal Cavity Oil Level Sight Gauges
Mechanical Seal	Double floating cartridge type, titanium tungsten- carbide rotating and stationary faces, 316SS casing and spring, Viton O-Rings.

Note: Consult factory for applications exceeding maximum pressure and/or temperature indicated.

DIMENSIONAL DRAWING



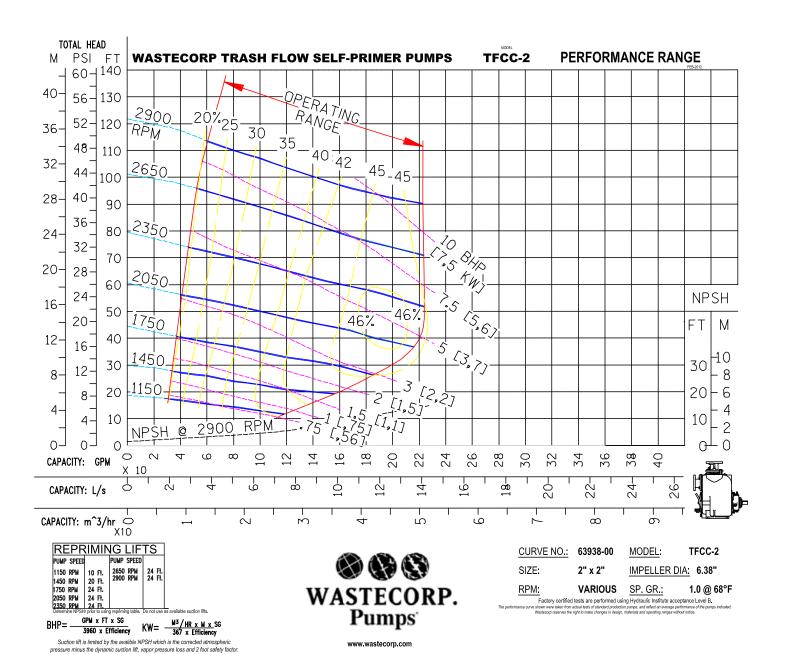




63941-00









Wastecorp Pumps USA P.O. Box 70 Grand Island, New York 14072 USA Tel: 888.829.2783 Fax: 888.883.3320 sales@wastecorp.com Wastecorp Pumps Canada Inc. 50 Shorncliffe Road Toronto, Ontario M8Z-5K1 | Canada Tel: 416.233.3000 | Fax: 416.233.2300 info@wastecorp.com Wastecorp Pumps International P.O. Box 70 Grand Island, New York 14072 USA Tel: 201.445.2882 Fax: 201.445.3252 info@wastecorp.com